


## It's all about contour...

Helps prevent sliding while providing superior support and protection.



### Ride Designs® Forward™ Cushion



#### Support and protection

Ride's patented contoured base helps promote improved postural control and balance while helping to reduce pressure at bony prominences.

#### Comfort

The top visco-elastic ("memory foam") layer conforms to the sitter's unique shape, making for a comfortable ride on the supportive contours of the base.

The cushion contour, spacer fabric outer cover and inner incontinent resistant cover all work together to keep the user and cushion dry.





Spacer fabric in cover for breathability.

## Heat and moisture management

The viscoelastic layer conforms while the spacer fabric outer cover maintains air space between the sitter and cushion for a potentially cooler and dryer sitting experience.



Inner incontinent resistant cover, protects the cushion.

# Don't let familiar materials lull you into thinking the Forward is just another foam cushion — it is not!

Familiar materials, yes, but within a unique design that aids in consistent management of skin risk across a broad range of temperatures, while helping to manage heat and moisture. No other "foam" cushion can claim this.

Forward Cushion presents near constant performance across a broad range of temperatures.

- Safe when cold
- Safe when warm

Competitive product performance is dramatically influenced by temperature. Other cushions:

- Not safe when cold
- At risk of bottoming out when warm




## What pressure mapping reveals...

A pressure map (shown below) is a computerized tool for assessing pressure distribution. When a subject sits on a pressure mapping mat laid over a cushion, a computer screen displays a map of pressures. Typically, the hotter colors (the reds) indicate areas of higher pressures, and the cooler colors (the blues) indicate areas of lower pressures.

#### Ride Forward Cushion Research

A study has demonstrated the consistent performance of the Ride Forward Cushion across a wide range of temperatures, time and age. It illustrates how temperature can influence cushion performance.

#### **Competitive Cushion**






Start sitting

30 minutes later

After sitting for only 30 minutes, the competitor cushion's visco-elastic material displaces, causing the sitter to bottom out on the polyurethane foam base. This creates a potentially dangerous situation.

#### **Forward Cushion**

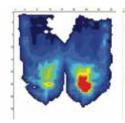


Start sitting

30 minutes later

Performance on the Ride Forward Cushion is consistent at room temperature, and as it warms over the same 30 minutes.

#### Competive vs Forward Cushion when cold (23°F)





Competitor

Forward Cushion

When frozen, the competitor cushion is hard and is not safe to sit on. The Ride Forward demonstrates potentially safer support when stiffened by freezing.

Detailed information on this study, "Ride Forward Cushion versus Visco-elastic Competitor," can be found at www.ridedesigns.com/forward-cushion; click the Literature tab, then download the Forward Cushion Pressure Map Study.



#### **Forward Cushion Specifications**

Cushion Size		Part	Fits Wheelchair		Fits Wheelchair	
(width x depth)		Number	Widths		Depth	
(width  10 x 10" 10 x 12" 12 x 12" 12 x 14" 12 x 16" 14 x 14" 14 x 16" 15 x 15" 16 x 16" 16 x 18" 16 x 20" 17 x 17" 18 x 16" 18 x 18" 18 x 20"	x depth)  25 x 25cm  25 x 30cm  30 x 30cm  30 x 36cm  36 x 41cm  36 x 36cm  38 x 43cm  41 x 41cm  41 x 46cm  41 x 51cm  43 x 43cm  46 x 41cm  46 x 46cm  46 x 51cm	Number FCD-1010 FCD-1012 FCD-1212 FCD-1214 FCD-1216 FCD-1414 FCD-1515 FCD-1517 FCD-1616 FCD-1618 FCD-1620 FCD-1717 FCD-1816 FCD-1818 FCD-1820	9/10" 9/10" 11/12" 11/12" 11/12" 13/14" 13/14" 14/15" 15/16" 15/16" 15/16" 17/18" 17/18"	23/25cm 23/25cm 28/30cm 28/30cm 28/30cm 33/36cm 33/36cm 36/38cm 36/38cm 36/38cm 38/41cm 38/41cm 41/43cm 43/46cm 43/46cm 43/46cm	9/10" 11/12" 11/12" 13/14" 15/16" 13/14" 15/16" 14/15" 16/17" 15/16" 17/18" 19/20" 16/17" 15/16" 17/18"	23/25cm 28/30cm 28/30cm 33/36cm 38/41cm 33/36cm 38/41cm 36/38cm 41/43cm 38/41cm 43/46cm 48/51cm 43/46cm 48/51cm 48/51cm
18 x 20"	46 x 51cm	FCD-1820	1//18"	43/46cm	19/20"	48/51cm
20 x 16"	51 x 41cm	FCD-2016	19/20"	48/51cm	15/16"	38/41cm
20 x 18"	51 x 46cm	FCD-2018	19/20"	48/51cm	17/18"	43/46cm
20 x 20"	51 x 51cm	FCD-2020	19/20"	48/51cm	19/20"	48/51cm

**9** This size features pediatric cushion contour.

## Don't forget a back support!



The Forward Cushion works best when paired with a Ride Java® Back. The Java Back's patented biomechanical design provides flexibility to accurately fit the trunk and pelvis for superior support, comfort, and mobility.

#### Ride CAM® Wedge Kit for Forward Cushion (FCD-WK)

Available for every cushion size.



Use CAM Wedges **symmetrically** to promote more upright posture and decrease ischial pressure.



Use CAM Wedges **asymmetrically** to help level a flexible pelvic obliquity.

Note: For people at higher risk for skin breakdown, and/or more challenging postural control needs, consider the **Ride Java® Cushion and Back or the Ride Custom 2 Cushion and Custom Back**, the ultimate in postural support and skin care.



**Ride Designs®** a branch of Aspen Seating, LLC

phone: 303.781.1633 toll-free: 866.781.1633 www.ridedesigns.com

> Patents: www.ridedesigns.com/patents © 2020, Ride Designs. 090-033-F